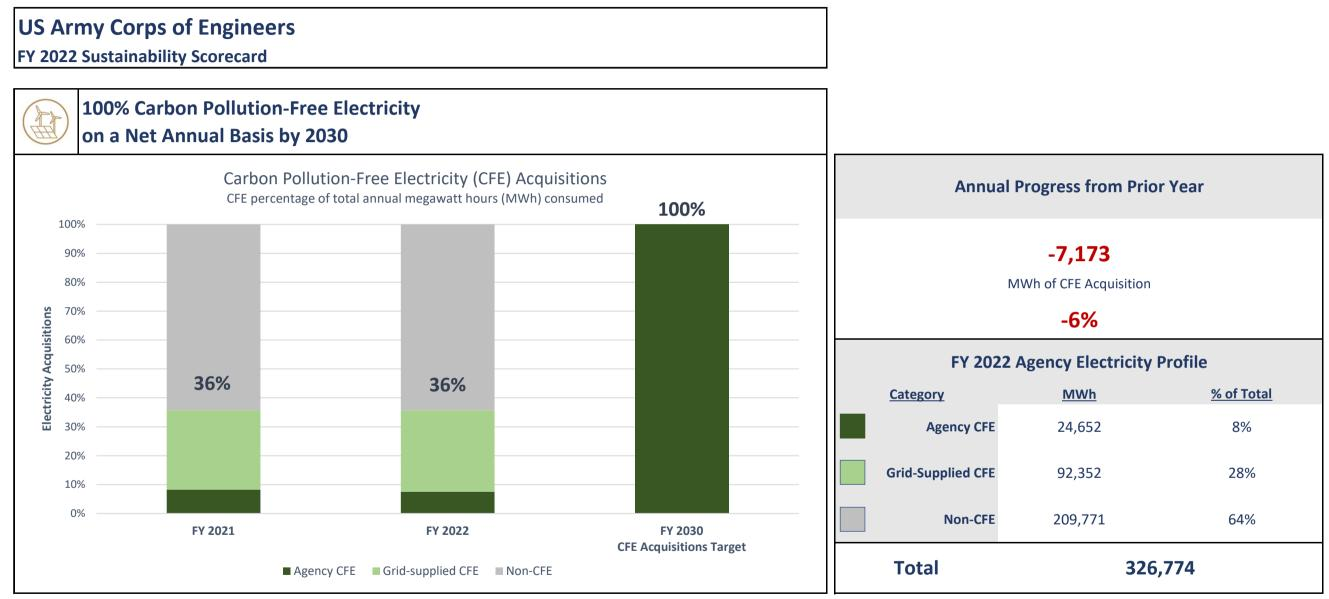
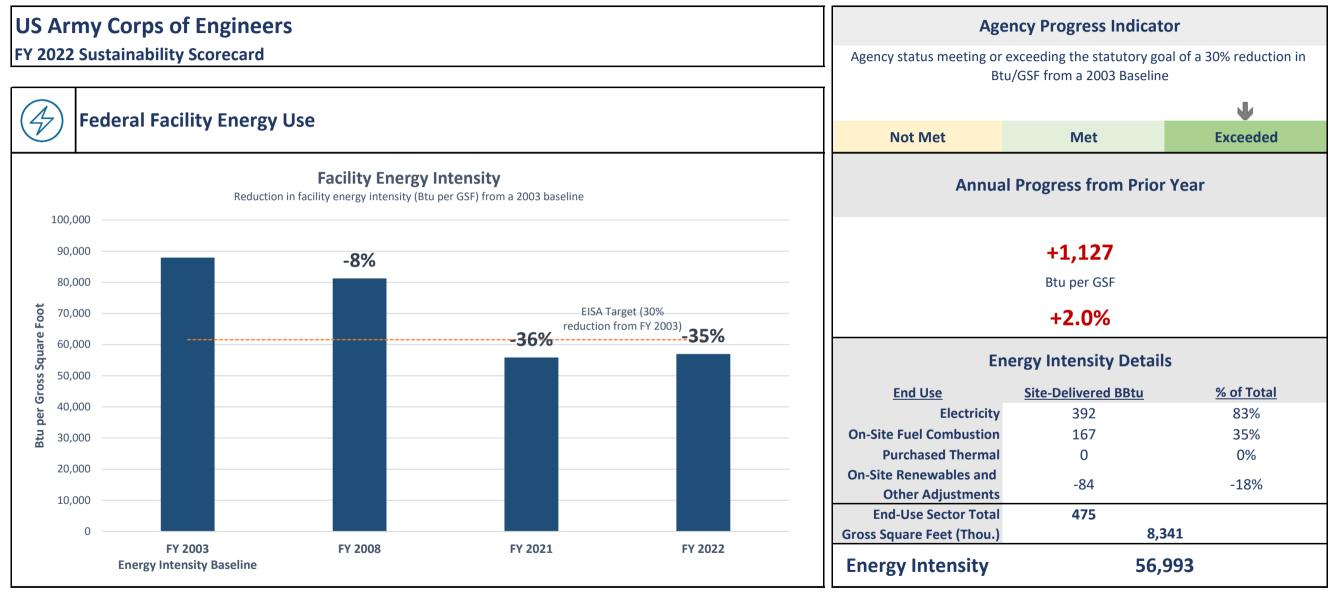
-	Corps of Engineers ainability Scorecard						
0,))	Zero Emissions Operation Uding a 65% reduction by	-					
		ns From Standard Operation and 2 emissions (MT CO2e) from a		Annual Pro	ogress from Pric	or Year	
400,000 —				-903		-15,776	
350,000 —				Scope 1 Emissions	S	cope 2 Emissions	
300,000 —		-22%	-27%	-1%		-14%	
250,000 —				FY 2022 Standa	FY 2022 Standard Operations Emissions		
200,000 —				Scope and Category	MTCO2e	<u>% of Total</u>	
150,000 —				Scope 1 - Covered Fleets	36,906	15%	
100,000 —				Scope 1 - Other	101,242	40%	
50,000 —				Scope 1 - Facilities	14,440	6%	
	EV 2000	EV 2024	5V 2022	Scope 2 - Facilities	99,927	40%	
	FY 2008 Emissions Baseline Scope 1 - Facilities Scope 1 -	FY 2021 Covered Fleets Scope 1 - Other	FY 2022 Scope 2 - Facilities	Total	252	2,515	

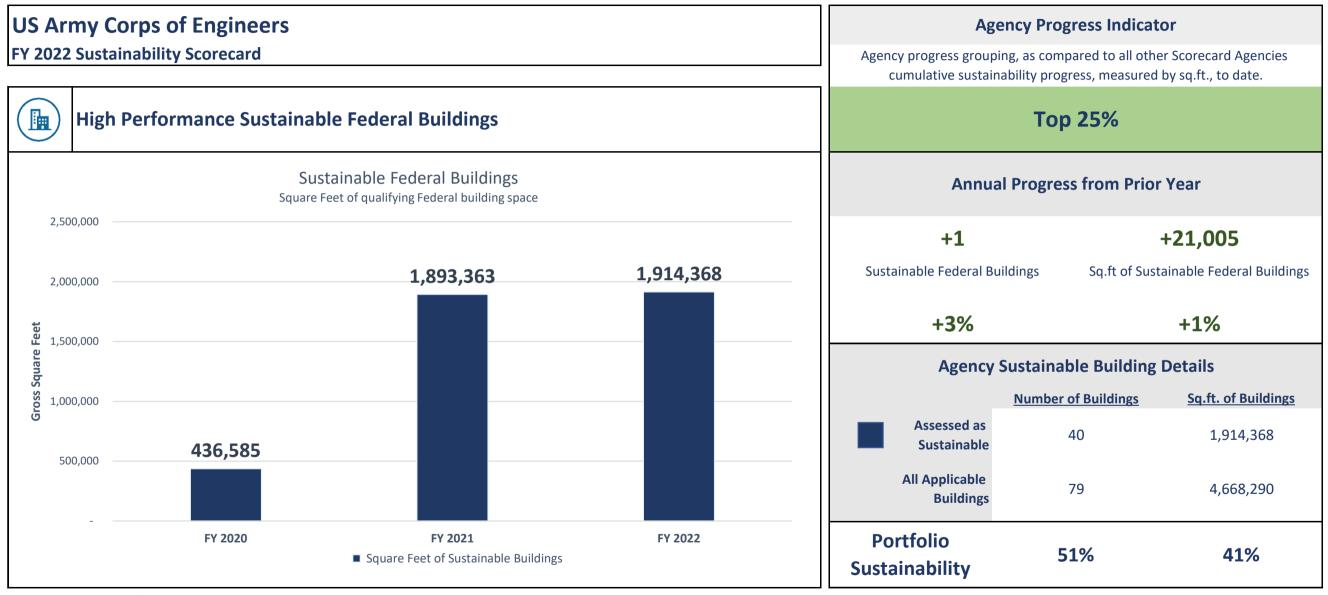


US Army Corps of Engineers FY 2022 Sustainability Scorecard 100% Zero-Emission Vehicle Acquisitions by 2035 Zero Emission Vehicles Acquisitions **Annual Progress from Prior Year** ZEVs as percentage of annual light-duty vehicle (LDV) orders 100% +22 +10 100% LD-ZEV Acquisitions **Charging Ports** 90% +367% +25% 80% **Covered Fleet Inventory** 70% Vechicle Acquisitions FY 21 FY 22 Category 60% 56 **Light Duty ZEV** 59 50% **Light Duty ICE** 4,478 4,839 40% 4,534 **Total** 4,898 30% **Charging Port Inventory** 20% FY 21 FY 22 Category 19 21 AC Level 1 5% 10% 1% AC Level 2 29 21 0% 0 0 **DC Fast Charging** FY 2021 FY 2022 FY 2027 **LD-ZEV Acquisitions Baseline LD-ZEV Acquisition Target** 40 50 Total **LD-ZEV Acquisitions**

US Army Corps of Engineers FY 2022 Sustainability Scorecard Net-Zero Buildings by 2045, including a 50% reduction by 2032 GHG Emissions from Standard Operations in Facilities **Annual Progress from Prior Year** Reduction in annual scope 1 and 2 emissions (MT CO2e) from a FY 2008 Baseline 250,000 +28-15,776 Scope 1 Emissions Scope 2 Emissions 200,000 Metric Tons of CO2e +0% -14% 150,000 -34% -42% -50% FY 2022 Buildings Standard Emissions 100,000 GHG % of Total MTCO2e Scope 1 -14,440 13% **On-Site Fuel Combustion** 50,000 Scope 2 -99,927 87% **Purchased Electricity** 0 FY 2008 FY 2021 FY 2032 FY 2022 Scope 2 -0 0% **Emissions Baseline Emissions Other Purchased Energy** Target **Total** 114,367 Scope 1 - On-Site Fuel Combustion Scope 2 - Purchased Electricity Scope 2 - Other Purchased Energy

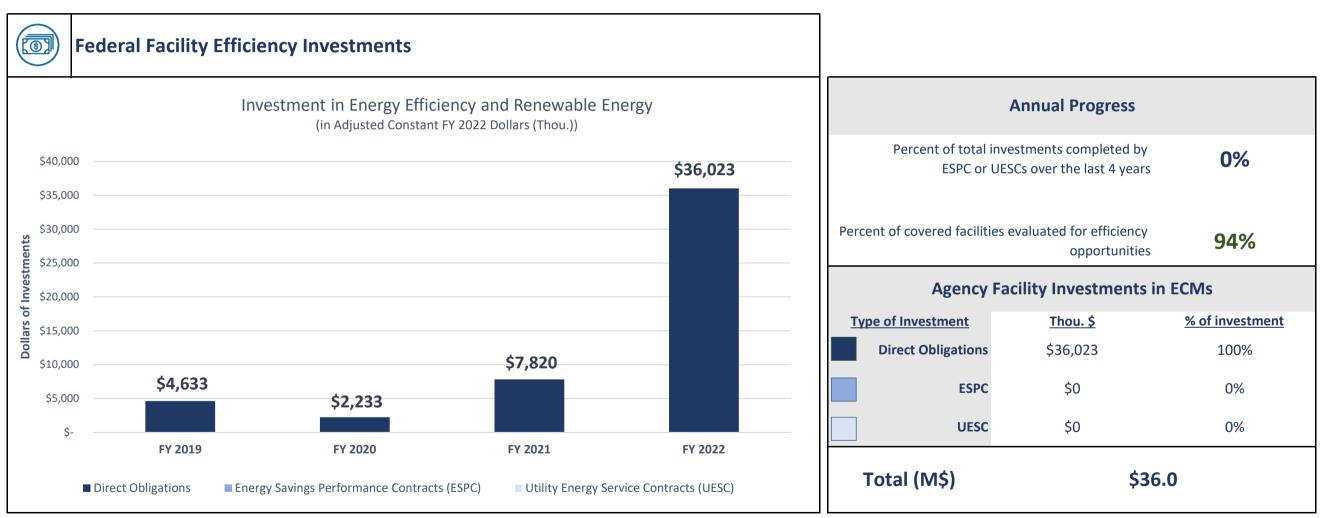


US Army Corps of Engineers FY 2022 Sustainability Scorecard Federal Facility Water Use ٩ **Facility Water Intensity Annual Progress from Prior Year** Reduction in facility water intensity (Gallons per GSF from a 2007 baseline) 60 -2 0% **Potable Water Use per Gross Square Foot** 00 10 10 Gallons per GSF Change -18% -21% -4.1% Water Intensity Details FY22 Gallons (Million) 645 GSF (Thou.) 16,020 0 FY 2007 FY 2008 FY 2021 FY 2022 Water Intensity 40.3 Water Intensity Baseline



US Army Corps of Engineers

FY 2022 Sustainability Scorecard



OMB Scorecard Glossary			
	Abbreviations		Progress Indicators
Btu = British thermal units	EVSE = electric vehicle supply equipment	LDV = Light Duty Vehicle	Тор 25%
CFE = Carbon Pollution Free Electricity	(e.g. Charging Ports)	MTCO2e = Metric Tons of Carbon Dioxide	
ECM = efficiency/conservation measure	GHG = greenhouse gas	Equivalent	
ESPC = Energy Savings Performance	GSF = Gross square foot (or feet)	N/A = data not available	Upper Quartile or 75th percentile relative to other Scorecard Agencies
Contracts	ICE = Internal Combustion Engine	UESC = Utility Energy Service Contracts	opper quartie of 75th percentile relative to other Scorecard Agencies
	KWh = Kilowatt hours	ZEV = Zero Emissions Vehicles	

	Terminology						
ΤΟΡΙϹ	DATA SOURCE and TERMINOLOGY DEFINITIONS						
	Source: Agency greenhouse gas emission are calculated from the agency submitted Annual Energy Management Data Reports. Details and background data can be found on FEMP's Comprehensive Annual Energy Data and Sustainability Performance data site.						
	• Standard Operations: Any emissions from operations not designated, under section 602 of E.O. 14057, as exempted and reported as non-standard operations. Non-Standard Operations are vehicles, vessels, aircraft and other equipment used by Federal Government agencies in combat support, combat service support, tactical or relief operations, training for such operations, law enforcement, emergency response, or spaceflight (including associated ground-support equipment). Non-Standard operations also includes generation of electric power produced and sold commercially to other parties.						
NET-ZERO EMISSIONS	• Scope 1 (Covered Fleets): Emissions from standard operations from the agency's fleet of passenger fleet vehicles.						
OPERATIONS	• Scope 1 (Other): Emissions from fluorinated gases and other fugitive emissions, on-site wastewater treatment, on-site landfills and municipal solid waste facilities, manufacturing and industrial processes, and from non-passenger fleet vehicles, aircraft, ships, and mobility equipment reported as standard operations.						
	• Scope 1 (Facilities): Emission from standard operations of on-site fuel consumption at federal facilities, including natural gas, fuel oil, LPG/propane, coal and any other fossil fuel.						
	 Scope 2 (Facilities): Emissions from standard operations of any purchased electricity, purchased biomass energy, purchased steam and hot water, purchased chilled water, purchased energy from combined heat/power plants, and renewable energy purchases. 						
	See <u>E.O. 14057 Implementing Instructions</u> for Federal Agencies for more details on definitions. Source: Agency electric energy consumption is submitted to DOE-FEMP through Annual Energy Management Data Report. Details and background data can be found on FEMP's <u>Comprehensive Annual Energy Data and Sustainability Performance</u> data site.						
CARBON POLLUTION-FREE	• Agency CFE: Includes electricity generated at a Federal facility, electricity purchased from a qualifying CFE generation source with the associated energy attribute certificates (EACs) and Purchased or unbundled EAC.						
ELECTRICITY	 Grid-supplied CFE: CFE delivered as part of default electricity service or the electricity grid mix from a utility or electric service provider. Non-CFE: Electricity from non-carbon pollution free electricity sources. 						
	See <u>E.O. 14057 Implementing Instructions for Federal Agencies</u> for more details on definitions.						

Terminology and Progress Indicators				
ΤΟΡΙϹ	DATA SOURCE and TERMINOLOGY DEFINITIONS			
	Source: Agency fleet inventory and EVSE installation data was reported in the Federal Automotive Statistical Tool (FAST). Acquisition (vehicle order) data was provided by GSA.			
	• Light Duty: A vehicle weighing 8,500 pounds gross vehicle weight rating or less, certified for use on all public roads and highways. (Sec. VII of M-22-06)			
ZERO-EMISSION VEHICLE ACQUISITIONS	 Vehicle Acquisition: The placement of an order for a vehicle, recognizing fulfillment and timing of delivery is not within an agency's control. Vehicle Inventory: Vehicles in agency operation as of September 30 of the fiscal year as reported in FAST. Charging Port: Electric vehicle supply equipment connector in agency operation as of September 30 of the fiscal year as reported in FAST. A charging station may have multiple ports. 			
	See E.O. 14057 Implementing Instructions for Federal Agencies for more details on definitions.			
NET-ZERO	Source: Agency facility greenhouse gas emission are calculated from the agency submitted Annual Energy Management Data Reports. Details and background data can be found on FEMP's Comprehensive Annual Energy Data and Sustainability Performance data site.			
EMISSIONS BUILDINGS	• Scope 2 - Other Purchased Energy: Emissions from standard operations from any purchased biomass energy, purchased steam and hot water, purchased chilled water, purchased energy from combined heat/power plants, and renewable energy purchases.			
	See <u>E.O. 14057 Implementing Instructions for Federal Agencies</u> for more details on definitions.			
FACILITY ENERGY	Source: Agency facility energy use is submitted to DOE-FEMP through Annual Energy and Water Use Reports. Details and background data can be found on FEMP's <u>Comprehensive Annual</u> Energy Data and Sustainability Performance data site.			
EFFICIENCY	Purchased Thermal Energy: Include energy from purchased steam and hot water and purchased chilled water.			
	• Purchased Renewables and Adjustments: Includes renewable energy purchases but not on-site RE, subtracts source-energy-saving project credit, weather normalization credit, and project savings in Excluded buildings credit).			
FACILITY WATER	Source: Agency facility water use is submitted to DOE-FEMP through Annual Energy Data Reports. Details and background data can be found on FEMP's Comprehensive Annual Energy Data			
EFFICIENCY	and Sustainability Performance data site.			
	Source: Agency sustainable building inventory is reported through GSA's Federal Real Property Profile Management System. Details and background data can be found in the Federal Real			
HIGH PERFORMANCE	Property Public Data Set (FRPP).			
SUSTAINABLE	 Assessed as Sustainable: Any building which meets the criteria as laid out in the CEQ Guiding Principles for Sustainable Federal Buildings and Associated Instructions. 			
BUILDINGS	• Applicable Buildings: All sustainable buildings and all federal buildings over 25,000 sq.ft. which met the criteria as detailed in Section 32 of the GSA 2022 Guidance for Real Property Inventory Reporting.			
FACILITY EFFICIENCY MEASURES/ INVESTMENT	Source: Agency facility efficiency investments are submitted to DOE-FEMP through Annual Energy Data Reports. Details and background data can be found on FEMP's <u>Comprehensive</u> Annual Energy Data and Sustainability Performance data site.			