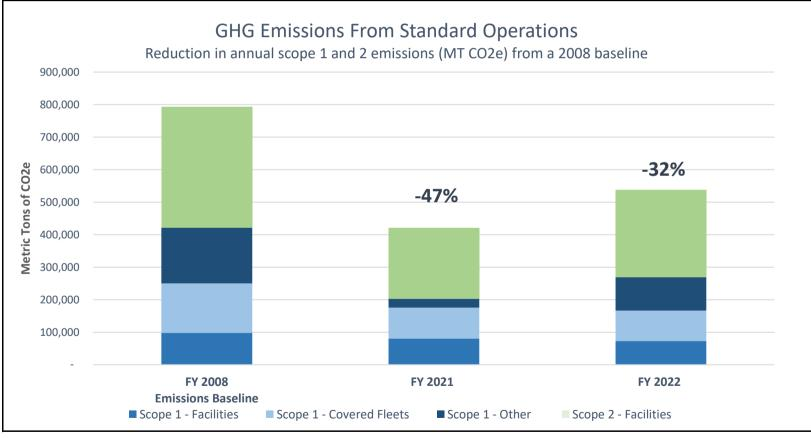
FY 2022 Sustainability Scorecard



Net-Zero Emissions Operations by 2050, Including a 65% reduction by 2030

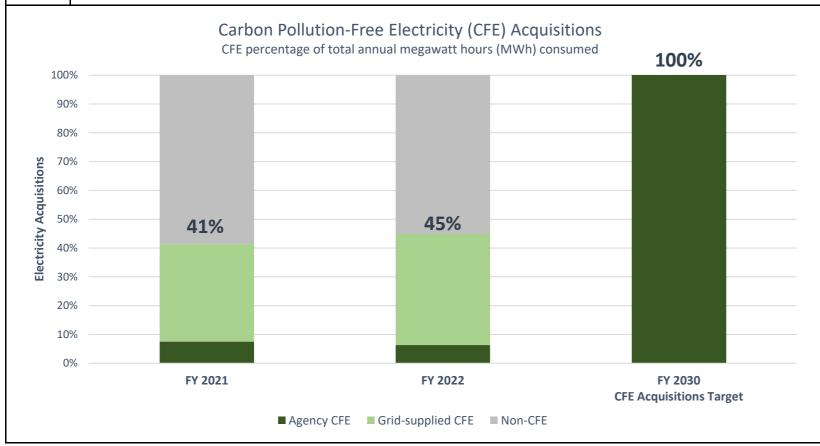


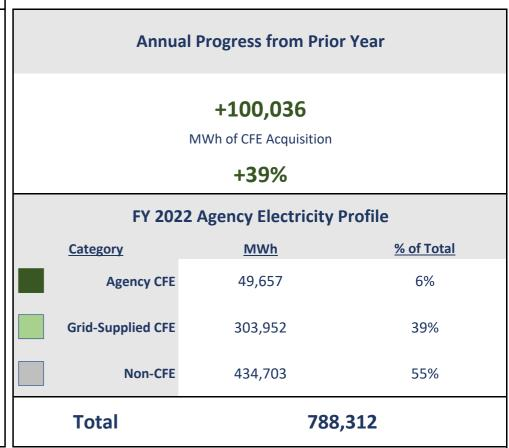
Annual Progress from Prior Year +67,403 +49,659 Scope 1 Emissions Scope 2 Emissions +33% +23% **FY 2022 Standard Operations Emissions Scope and Category** MTCO2e % of Total Scope 1 -93,131 17% **Covered Fleets** Scope 1 -103,791 19% Other Scope 1 -73,101 14% **Facilities** Scope 2 -267,974 50% **Facilities** 537,997 **Total**

FY 2022 Sustainability Scorecard



100% Carbon Pollution-Free Electricity on a Net Annual Basis by 2030

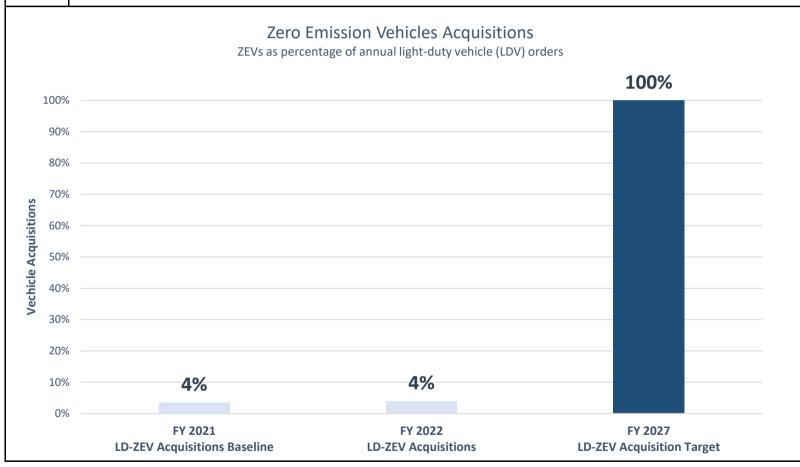


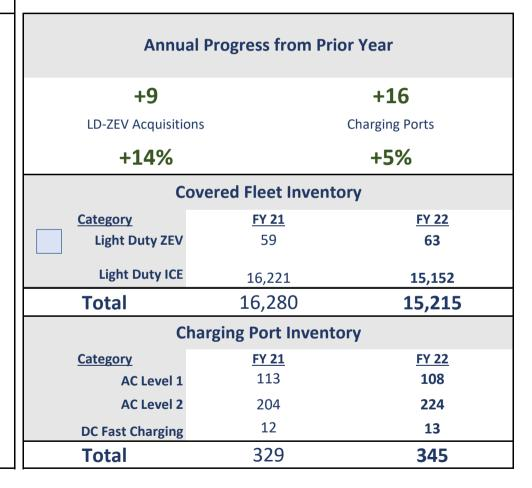


FY 2022 Sustainability Scorecard



100% Zero-Emission Vehicle Acquisitions by 2035

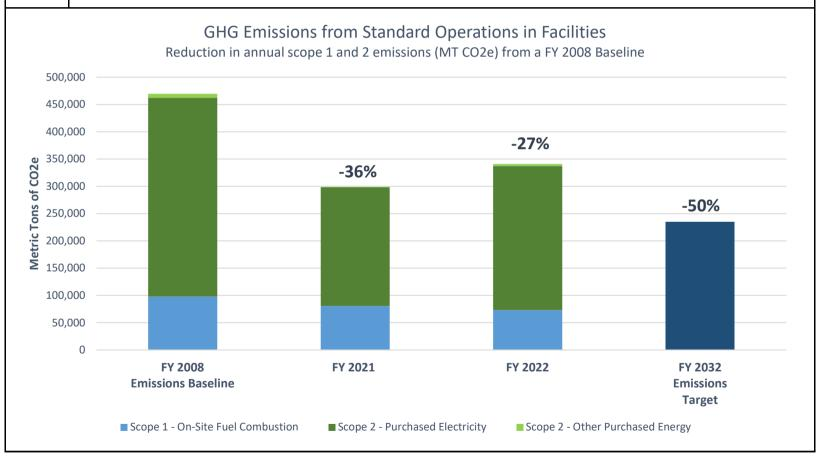




FY 2022 Sustainability Scorecard



Net-Zero Buildings by 2045, including a 50% reduction by 2032

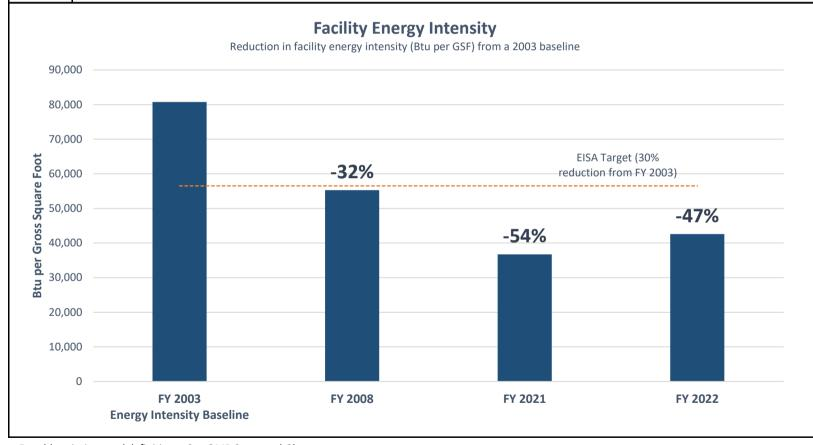


Annual Progress from Prior Year		
-7,610		+49,659
Scope 1 Emission	ns	Scope 2 Emissions
-9%	+23%	
FY 2022 Buildings Standard Emissions		
<u>GHG</u>	MTCO2e	% of Total
Scope 1 - On-Site Fuel Combustion	73,101	21%
Scope 2 - Purchased Electricity	264,147	77%
Scope 2 - Other Purchased Energy	3,826	1%
Total 341,075		1,075

FY 2022 Sustainability Scorecard



Federal Facility Energy Use



For abbreviations and definitions—See OMB Scorecard Glossary

Agency Progress Indicator

Agency status meeting or exceeding the statutory goal of a 30% reduction in Btu/GSF from a 2003 Baseline



Not Met Exceeded

Annual Progress from Prior Year

+5,827

Btu per GSF

+15.9%

Energy Intensity Details			
End Use	Site-Delivered BBtu	% of Total	
Electricity	2,036	63%	
On-Site Fuel Combustion	824	26%	
Purchased Thermal	470	15%	
On-Site Renewables and	-119	-4%	
Other Adjustments	-119	-4/0	
End-Use Sector Total	3,210		
Gross Square Feet (Thou.)	75,394		

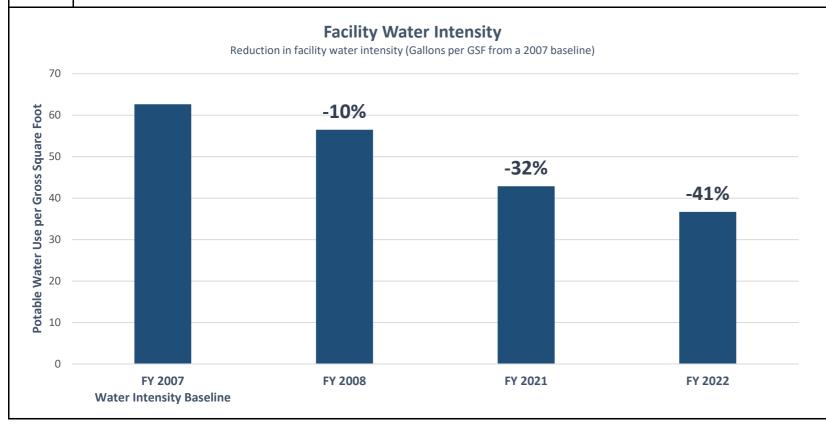
42,581

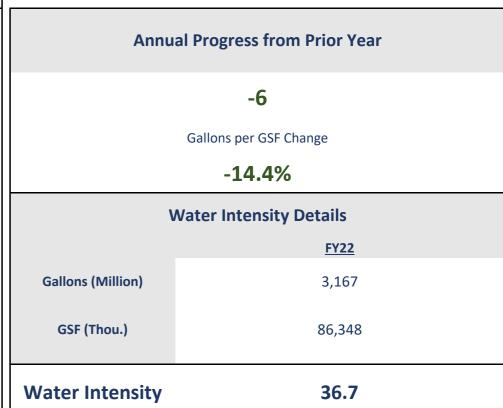
Energy Intensity

FY 2022 Sustainability Scorecard



Federal Facility Water Use

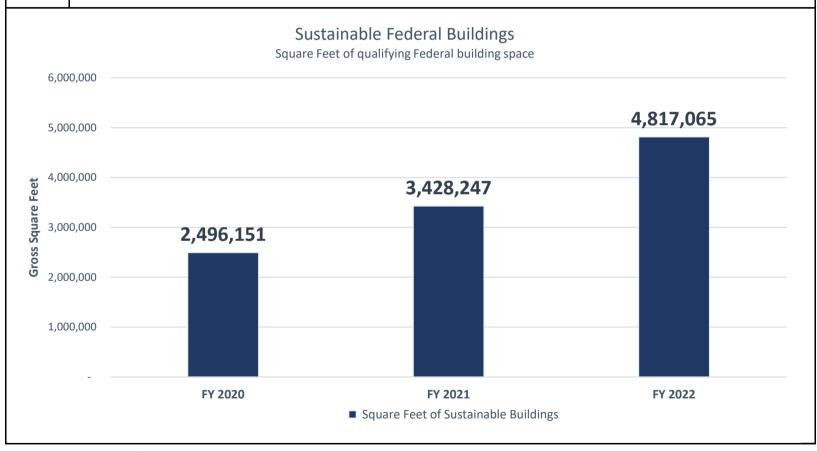




FY 2022 Sustainability Scorecard



High Performance Sustainable Federal Buildings

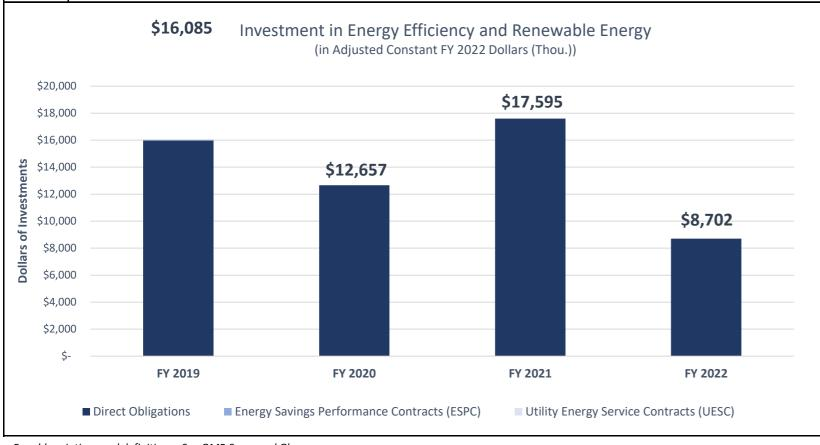




FY 2022 Sustainability Scorecard



Federal Facility Efficiency Investments



Annual Progress		
	investments completed by JESCs over the last 4 years	0%
Percent of covered faciliti	es evaluated for efficiency opportunities	37%
Agency Facility Investments in ECMs		
Type of Investment	Thou. \$	% of investment
Direct Obligations	\$8,702	100%
ESPC	\$0	0%
UESC	\$0	0%
Total (M\$)	\$8.7	7

OMB Scorecard Glossary

Abbreviations		
Btu = British thermal units	EVSE = electric vehicle supply equipment	LDV = Light Duty Vehicle
CFE = Carbon Pollution Free Electricity	(e.g. Charging Ports)	MTCO2e = Metric Tons of Carbon Dioxide
ECM = efficiency/conservation measure	GHG = greenhouse gas	Equivalent
ESPC = Energy Savings Performance	GSF = Gross square foot (or feet)	N/A = data not available
Contracts	ICE = Internal Combustion Engine	UESC = Utility Energy Service Contracts
	KWh = Kilowatt hours	ZEV = Zero Emissions Vehicles

Progress Indicators

Top 25%

Upper Quartile or 75th percentile relative to other Scorecard Agencies

	Terminology		
TOPIC	DATA SOURCE and TERMINOLOGY DEFINITIONS		
	Source: Agency greenhouse gas emission are calculated from the agency submitted Annual Energy Management Data Reports. Details and background data can be found on FEMP's Comprehensive Annual Energy Data and Sustainability Performance data site.		
	• Standard Operations: Any emissions from operations not designated, under section 602 of E.O. 14057, as exempted and reported as non-standard operations. Non-Standard Operations are vehicles, vessels, aircraft and other equipment used by Federal Government agencies in combat support, combat service support, tactical or relief operations, training for such operations, law enforcement, emergency response, or spaceflight (including associated ground-support equipment). Non-Standard operations also includes generation of electric power produced and sold commercially to other parties.		
NET-ZERO EMISSIONS	• Scope 1 (Covered Fleets): Emissions from standard operations from the agency's fleet of passenger fleet vehicles.		
OPERATIONS	• Scope 1 (Other): Emissions from fluorinated gases and other fugitive emissions, on-site wastewater treatment, on-site landfills and municipal solid waste facilities, manufacturing and industrial processes, and from non-passenger fleet vehicles, aircraft, ships, and mobility equipment reported as standard operations.		
	• Scope 1 (Facilities): Emission from standard operations of on-site fuel consumption at federal facilities, including natural gas, fuel oil, LPG/propane, coal and any other fossil fuel.		
	• Scope 2 (Facilities): Emissions from standard operations of any purchased electricity, purchased biomass energy, purchased steam and hot water, purchased chilled water, purchased energy from combined heat/power plants, and renewable energy purchases.		
	See <u>E.O. 14057 Implementing Instructions</u> for Federal Agencies for more details on definitions.		
	Source: Agency electric energy consumption is submitted to DOE-FEMP through Annual Energy Management Data Report. Details and background data can be found on FEMP's Comprehensive Annual Energy Data and Sustainability Performance data site.		
CARBON POLLUTION-FREE	• Agency CFE: Includes electricity generated at a Federal facility, electricity purchased from a qualifying CFE generation source with the associated energy attribute certificates (EACs) and Purchased or unbundled EAC.		
ELECTRICITY	• Grid-supplied CFE: CFE delivered as part of default electricity service or the electricity grid mix from a utility or electric service provider.		
	Non-CFE: Electricity from non-carbon pollution free electricity sources.		
	See <u>E.O. 14057 Implementing Instructions for Federal Agencies</u> for more details on definitions.		

OMB Scorecard Glossary

Terminology and Progress Indicators	
TOPIC	DATA SOURCE and TERMINOLOGY DEFINITIONS
	Source: Agency fleet inventory and EVSE installation data was reported in the Federal Automotive Statistical Tool (FAST). Acquisition (vehicle order) data was provided by GSA.
	• Light Duty: A vehicle weighing 8,500 pounds gross vehicle weight rating or less, certified for use on all public roads and highways. (Sec. VII of M-22-06)
ZERO-EMISSION VEHICLE ACQUISITIONS	 Vehicle Acquisition: The placement of an order for a vehicle, recognizing fulfillment and timing of delivery is not within an agency's control. Vehicle Inventory: Vehicles in agency operation as of September 30 of the fiscal year as reported in FAST. Charging Port: Electric vehicle supply equipment connector in agency operation as of September 30 of the fiscal year as reported in FAST. A charging station may have multiple ports.
	See <u>E.O. 14057 Implementing Instructions for Federal Agencies</u> for more details on definitions.
NET-ZERO	Source: Agency facility greenhouse gas emission are calculated from the agency submitted Annual Energy Management Data Reports. Details and background data can be found on FEMP's Comprehensive Annual Energy Data and Sustainability Performance data site.
EMISSIONS BUILDINGS	• Scope 2 - Other Purchased Energy: Emissions from standard operations from any purchased biomass energy, purchased steam and hot water, purchased chilled water, purchased energy from combined heat/power plants, and renewable energy purchases.
	See <u>E.O. 14057 Implementing Instructions for Federal Agencies</u> for more details on definitions.
FACILITY FNIFDCY	Source: Agency facility energy use is submitted to DOE-FEMP through Annual Energy and Water Use Reports. Details and background data can be found on FEMP's Comprehensive Annual Energy Data and Sustainability Performance data site.
FACILITY ENERGY EFFICIENCY	 Purchased Thermal Energy: Include energy from purchased steam and hot water and purchased chilled water.
EFFICIENCY	• Purchased Renewables and Adjustments: Includes renewable energy purchases but not on-site RE, subtracts source-energy-saving project credit, weather normalization credit, and project savings in Excluded buildings credit).
FACILITY WATER	Source: Agency facility water use is submitted to DOE-FEMP through Annual Energy Data Reports. Details and background data can be found on FEMP's Comprehensive Annual Energy Data
EFFICIENCY	and Sustainability Performance data site.
HIGH PERFORMANCE	Source: Agency sustainable building inventory is reported through GSA's Federal Real Property Profile Management System. Details and background data can be found in the Federal Real Property Public Data Set (FRPP).
SUSTAINABLE	• Assessed as Sustainable: Any building which meets the criteria as laid out in the CEQ Guiding Principles for Sustainable Federal Buildings and Associated Instructions.
BUILDINGS	 Assessed as sustainable. Any building which freets the criteria as laid out in the CEQ guidang rimelples for Sustainable rederia buildings and all federal buildings over 25,000 sq.ft. which met the criteria as detailed in Section 32 of the GSA 2022 Guidance for Real Property Inventory Reporting.
FACILITY EFFICIENCY MEASURES/ INVESTMENT	Source: Agency facility efficiency investments are submitted to DOE-FEMP through Annual Energy Data Reports. Details and background data can be found on FEMP's Comprehensive Annual Energy Data and Sustainability Performance data site.